

2017

Summary of Occupational Incidents Central America & Caribbean Land

(Central America & Caribbean Land Totals)

Issued 15 June 2018



Table of Contents

(Table of Contents is Hyperlinked, Just click on Topic & go)

IADC 2017 CENTRAL AMERICA & CARIBBEAN LAND TOTALS (TABLE 1)	1
Central America & CaribbeanLand Total Incidence Rates vs Man-hours (Figure 1)	
IADC 2017 CENTRAL AMERICA & CARIBBEAN LAND CHARTS	2
Central America & Caribbean Land Total Recordable Incidents by Month (Chart 2)	2
Central America & Caribbean Land Total Recordable Incidents by Occupation (Chart 4)	3
Central America & Caribbean Land Total Recordable Incidents by Body Part (Chart 6)	4
Central America & Caribbean Land Total Recordable Incidents by Incident Type(Chart 8)	5
Central America & Caribbean Land Total Recordable Incidents by Equipment (Chart 10)	6
Central America & Caribbean Land Total Recordable Incidents by Operation (Chart 12)	7
Central America & Caribbean Land Total Recordable Incidents by Location (Chart 14)	8
Centrla America & Caribbean Land Total Recordable Incidents by Time in Service(Chart 16)	9
Central America & Carribbean Land Total Recordable Incidents by Time of Day (Chart 18)	10
Central America & Carribbean Land Total Recordable Incidents by Age (Chart 20)	11



IADC 2017 Central America & Caribbean Land Totals (Table 1)

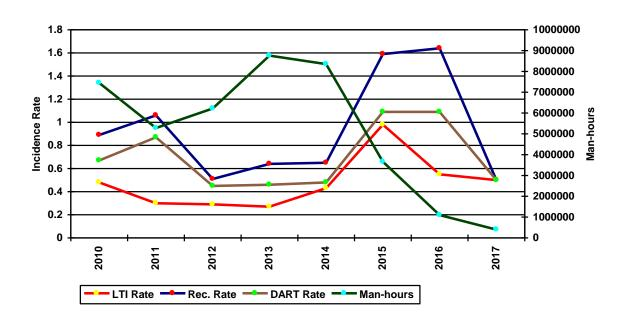
	<u>Total</u>
Total Manhours	400,688
Total Medical Treatment Incidents	0
Total Restricted Work Incidents	0
Total Lost Time Incidents	1
Total Fatalities	0
Total Recordables	1
MTO hasidayaa Data	0.00
MTO Incidence Rate	0.00
RWC Incidence Rate	0.00
LTI Incidence Rate	0.50
LTI Frequency Rate	2.50
DART Incidence Rate	0.50
DART Frequency Rate	2.50
Recordable Incidence Rate	0.50
Recordable Frequency Rate	2.50

Companies Reporting: Land – 6

Medical Treatment Incidence Rate = MTOs X 200,000 Restricted Work Incidence Rate = RWCs X 200,000 Lost Time Incidence Rate = LTIs + FTLs X 200,000 DART Incidence Rate = LTIs + RWC X 200,000 Recordable Incidence Rate = RCRD X 200,000

Lost Time Frequency Rate = LTIs +FTLs X 1,000,000 DART Frequency Rate = LTIs + RWC X 1,000,000 Recordable Frequency Rate = RCRD X 1,000,000

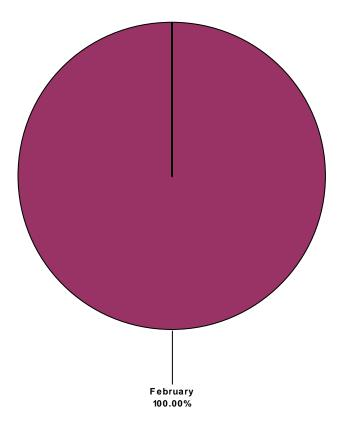






IADC 2017 Central America & Caribbean Land Charts

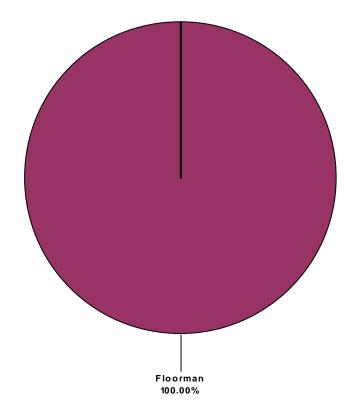
Note: There was only one Lost Time Incident recorded for 2017, therefore there will not be any charts. Central America & Caribbean Land Total Recordable Incidents by Month (Chart 2) Based on 1 Incident



2

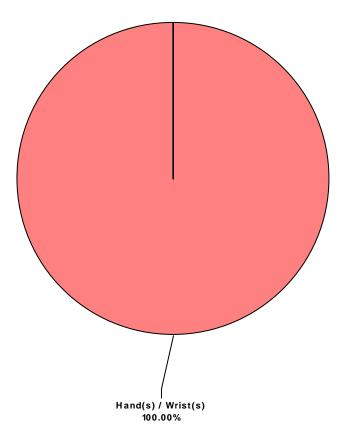


Central America & Caribbean Recordable Incidents by Occupation (Chart 4) Based on 1 Incident



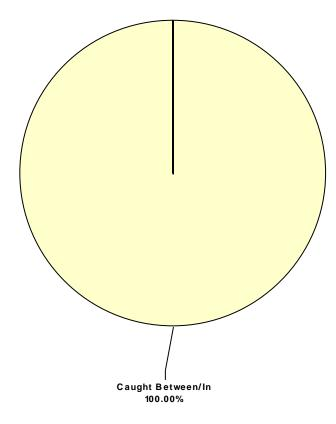


Central America & Caribbean Land Total Recordable Incidents by Body Part (Chart 6) Based on 1 Incident






Central America & Caribbean Land Total Recordable Incidents by Incident Type (Chart 8) Based on 1 Incident



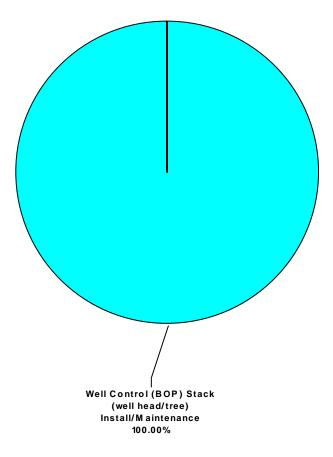


Central America & Caribbean Land Total Recordable Incidents by Equipment (Chart 10) Based on 1 Incident



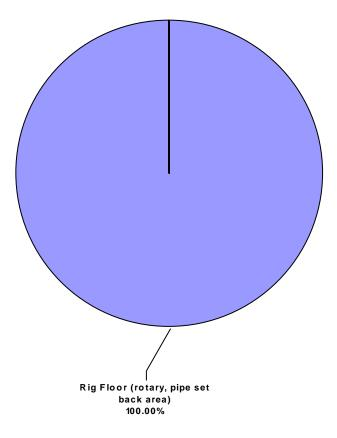


Central America & Caribbean Land Total Recordable Incidents by Operation (Chart 12) Based on 1 Incident



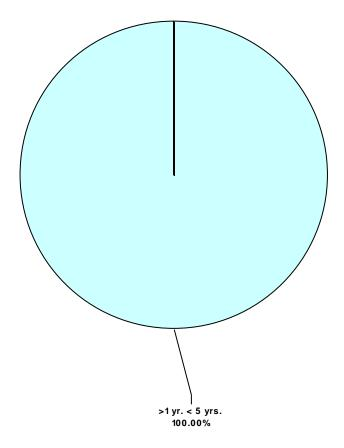


Central America & Caribbean Land Total Recordable Incidents by Location (Chart 14) Based on 1 Incident



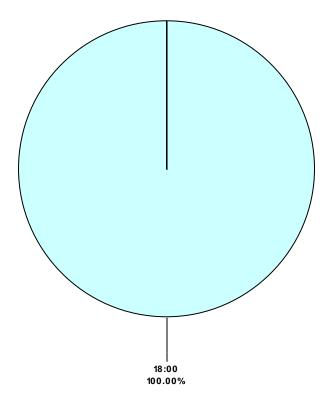


Central America & Caribbean Land Total Recordable Incidents by Time in Service (Chart 16) Based on 1 Incident





Central America & Caribbean Land Total Recordable Incidents by Time of Day (Chart 18) Based on 1 Incident





Central America & Caribbean Land Total Recordable Incidents by Age (Chart 20) Based on 1 Incident

